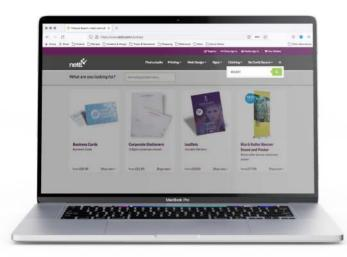
# Spectacular SPACES DESIGN IDEAS LOOK BOOK





## ONLINE PRICES

Every product in this guide has a unique code eg. IGWVI. To get a price, click on **Search Prices** at **www.nettl.com** then enter the product codes from this guide into the search bar, or simply browse all.

### 💭 DELIVERY INCLUDED

Prices include delivery to one UK mainland, Northern Ireland or Republic of Ireland address, depending on your order location.



Ban the beige. Say 'so long' to the sterile. Lose the lean.

It's time to make your workspace more productive. Create an engaging environment for customers and your team. New research shows that many employees work quicker in an enriched environment. They're happier and have fewer health complaints!

You'll be surprised at just how much of your space can be branded.

It's never been easier to create Spectacular Spaces.

Let's go!

# **WALLS**

VINYL WALLPAPER ACRYLIC DISPLAYS

## **PARTITIONS** 16-21

ROOM DIVIDERS CURTAINS

# **BOOTHS** 22-33

M

MEETING ROOMS WEBEX ROOMS CHANGING ROOMS

271

## **EILINGS** 34-35

SUSPENDED CEILING TILES **FLOORS** 36-39

> LOGO MATS FLOOR GRAPHICS

WINDOWS 40-45 ETCHED VINYL CUT-OUT LOGO DECALS WINDOW PANELS




# TRY DISPLAYS IN YOUR ROOM in glorious augmented reality

### BeholdAR, our augmented reality app for iPad and iPhone brings fabric displays to life.

Point your camera at your floor, choose a display model and place it into your room. Use your fingers to position it, then walk round the display to see how it would fit in your space. You won't believe that it's not actually there.

BeholdAR is available free from The App Store. You just need iOS 11.0 or later, an iPhone 6 or newer or recent iPad (see right). Selected display ranges only.

www.beholdar.com







## Beholdar



COMPATIBILITY

Requires iOS 11.0 or later. Compatible with iPhone 6s, iPhone 6s Plus, iPhone SE, iPhone 7, iPhone 7 Plus, iPhone 8, iPhone 8 Plus, iPhone X, 12.9-inch iPad Pro, 9.7-inch iPad Pro, iPad (5th generation), 12.9-inch iPad Pro (2nd generation) and 10.5-inch iPad Pro.



## BRAND YOUR WALLS




Your walls provide the biggest canvas in your rooms. And big spaces can have big impact.

\*\*\*\*\*\*\*\*

Use your walls to explain your story, your journey and your brand. To visitors, to clients and to your team. Create an immersive experience and make your space more engaging.

It makes financial sense. Research has shown that good office design reduces absenteeism and makes people happier.





## VINYL, VINYL ON THE WALL

## Cover entire walls with vinyl self-adhesive graphics.

Want to live underwater? Done. Feel like you're in a forest? Go for it. Roam with the buffalos? Bet they stink. The options are limitless. One thing's for certain, your space will be inspirational. Vinyl has very high tack, for permanent installation. Printed with light-stable inks, it's intended for long term use and we matt laminate it to make it wipe-clean.

Installation is best done by a professional decorator. Ask about our 'brick vinyl' which can be fitted straight onto breeze block walls.



IGWVI



# SAY IT WITH VINYL LETTERS



#### You don't have to cover entire walls.

With our cut-out vinyl, design words, logos and shapes and then stick them to the walls. Your wall will show through the cut-out bits. Leaving that perfect paint colour you picked out to show through. To apply, peel off the backing. The self-adhesive pieces can be stuck to most flat walls, either inside or outside.

Don't stop at walls – stick these on doors, lifts and cabinets too.

IGWVIS





## WALLPAPER

## Our wallpaper has a smooth matt premium finish, like, well, premium wallpaper.

It's easy to order a bespoke design. Just measure the whole area and we'll design something to fit. We slice your design into strips, around double the width of a normal roll of wallpaper.

Anyone who's good at decorating can put it up. Paste the wall and hang it like you would at home. We recommend the optional 5mm overlap to make it easier to align each drop with the next.

LFPWPPWX



## Internal Values

Mission

to challenge the educational tatus quo and positively change lives through our passion for education and the professions

## Guiding **Principles**

Where we are going

To be the **global leader** of education

and training dedicated to the professions

Outrie

. 0

# STAND OFF THE WALL



## If you're too shy for full frontal wall covering, these acrylic displays are an elegant alternative. Choose between regular 3mm or luxury 5mm thick acrylic.

We print onto the face of white acrylic. Or smarter, we can print onto the reverse of the acrylic in UV stable inks. Then we print a white layer, so your image is visible.

Stick them directly to the wall or choose optional neat satin chrome stand-off fixings – just drill holes in the wall, screw in and you're ready to go. Perfect for mission statements, inspirational messages and navigational signage too.



#### IGCAF333



## MAKE A PLAN TO BANISH OPEN PLAN

Open plan is sooo last decade. Studies have shown that breaking up spaces can improve productivity and reduce stress. But that doesn't mean you need to call the builders in.

Fabric displays make excellent room dividers. Inside each is a lightweight aluminium frame. Clip it together and then stretch over the fabric graphic.

Each side can be printed with a different design. Theme two different areas with a single display by using both sides.

Stage and Curve displays are 2.3m tall. In open areas, they break sightlines and make spaces feel more intimate, since you can't peer over them. As an extra bonus, fabric has natural acoustic properties and helps to reduce clatter and clanging, particularly in areas with wooden or hard floors.

And one more thing. Going to an event? Include your logo on the design and take it with you as a backdrop.





 Eyecatching geometric pattern on this Stage 46 divides the space

С

## DIVIDE AND CONQUER YOUR ROOM

Our Stage and Curve range of fabric displays make great room dividers. Available with double or single sided fabric covers.



- **STAGE 18** 2.3m high by 1.8m wide and a super small footprint FDSCHIFC
- **STAGE 30** 3m wide straight stand with same 2.3m height FDSNYCFC
- **STAGE 46** Our widest display a full 4.6m across FDSSANFC
- **CURVE 24** Guide people towards a different area with gentle 2.5m wide curve FDSBLNFC
- **CURVE 30** Elegant 3m width and 2.3m height looks stunning FDSR0MFC
- **SOUND COVER 15** (Previous page) Hide ugly partitions with acoustic cover FDM15C

Hide messy storage areas with lightweight fabric drapes \_\_\_\_\_



Class.




Anther CONVENSION Plants SIT DOWN WILLISH IN SOME QUAN ANTY NARA WILLISH IN SOME QUAN ANTY NARA WILLISH IN SOME QUAN ANTY NARA

ECOMMERCE

DESIGN & PRIN

WEBSITES



## TO HANG WITH THIS

You don't even need a frame to create a partition. Use a curtain rail and suspend lengths of fabric to make translucent curtains.

Flag material is really low cost and has a nice see-through effect. Available in virtually any length in widths of up to 2.9m, perfect for period properties or big windows. Create some privacy from the outside world and use it to hide ugly windows.

Available unfinished as standard, or optionally hemmed with eyelets to hang from curtain hooks.

FDASFLAR





### These booths are dual purpose. They make cosy meeting areas and double-up as backdrops for exhibitions.

Inside each is an aluminium skeleton. It clips together in under ten minutes. Then slide the enormous fabric cover over and zip it up. The whole thing collapses into a carry bag which fits easily in your car boot.

Use both sides of the booth. Let your imagination go wild. They look best when you treat the outside as the external view and then something different inside. Think castle wall, spaceship or bunker on the outside. Then make the interior feel like you've stepped into a cosy space.

There's serious purpose to this frivolity. It encourages creative thinking and sparks imagination.

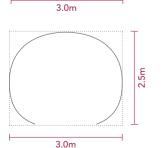
Some of our favourites are on pages 32-33 but we really can print anything you can think of. Even that. Saucy you!





2.0m



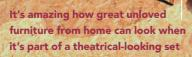


B EMBRACE C 3m wide by 2.5m deep, curves right round on both sides to form a hi-backed shape. Accentuate with furniture in the same style – it's amazing what you can find second hand FDSPREFC

## CUJIMMY? YES, ICU!

В

25

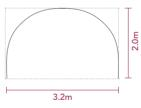


ALC: NO.



## NOT A SLIPPERY SLOPE

- A HUDDLE Has an interesting sloped shape which rises from left 1.25m to be 2.3m high on the right FDSBEIFC
- Pop in a couple of KOLA cubes and make an informal meeting space - see page 49





# BE A STORYTELLER



**SNUGGLE** This cosy booth is 1.8m high at the back with a compact 2.0 x 2.4m footprint. Pop beanbags on the floor and make a storytelling or briefing space. Both the inside and outside can be customised entirely in your brand FDSWELFC





## HIDE AWAY AND GET STUFF DONE

#### These Modesto booths are multi-purpose.

Use them as private webex booths, intimate meeting rooms, polling stations or changing cubicles.

Closed on three sides, with a sliding curtain on the front. These look best if you design the curtain to accent the main design, rather than trying to make a continuous graphic.

Like all our booths, inside is a lightweight frame. Clip together, stretch on the fabric graphic, attach the curtain rail and it's up.

#### MODESTO FDSVATFC



## PICK A THEME, ANY THEME

Folk see these booths. They fall in love with them. And they ask us "what would you do if you were me?"

Well, we've designed loads of them. Here are a few ideas to get your creative juices flowing. Anything you see here can be used as it is, or we can discretely weave your logo into the design.

Each booth has an inside and outside – make the most of both sides.

Don't see one which suits your brand? Ask us – we're stacked with ideas.



A BALLOONS (for Embrace C booth)







C WILD WEST (for Embrace C booth)



**BEACH TRUCK** (for Embrace U booth)



G LOG CABIN (for Huddle booth)



**TROPICAL** (for Snuggle booth)



H ORANGERY (for Embrace U booth)







**SPACESHIP** (for Snuggle booth)







## RAISE THE ROOF

Why live with boring ceiling tiles? Now it's possible to brand your roof. We print directly onto standard suspended ceiling tiles.

Each tile is 595x595mm which fits into a regular 600x600mm grid. Measure your tiles before you start, to make sure you've not got some weird size.

Either print multiple copies of the same design, or go full hog and have every tile with a different design. Tiles can be cut to size by a grown-up who's good at DIY.

Do your full roof or replace those individual stained tiles with a scattering of your logo.

Box of 10 IGCEIL






#### STEP ON IT, STEP IT UP

You've got the picture by now. Just about any surface can be branded.

Why use floor graphics? They're neat for navigation. Guide people in the right direction.

Simple rectangles are the lowest price, but it really doesn't cost much more to make a simple shape.



#### PUT YOUR PEDAL TO THE VINYL

Our self-adhesive floor vinyl is suitable for hard floors or carpet. Just peel and apply vinyl directly to the surface.

It depends how much traffic your space has, but the graphic should last for a few months with regular footfall. To increase longevity, we add a non-slip laminate to protect the surface.

Rectangles IGFVI

Shaped graphics IGFVIS



WIPE YOUR FEET, ROY!

Customise your entrance. Print your logo or welcome message on a floor Logo Mat.

Immediately put people in the right frame of mind by printing an unexpected message. We particularly like "nice shoes" and "that colour really suits you".

Choose from 15 standard sizes, starting at 60cm x 85cm right up to 2 x 3m. They're guaranteed for 5 years and are fully washable. Mat is 100% nylon for high absorption. Rubber backing suits both carpets and hard floors. They're finished with a premium rubber Nitrole border to maximise durability.

IGLFM01





# JECAL THE WINDOWS WITH WORDS OF GLORY

It's easy to brand your glass doors, interior partitions and windows. There are a few ways of doing it.

Letter and logo decals are printed in colour, sticky side up. Then we overlay a white backing. And then cut them to shape.

Perfect for logos, telephone numbers and words. Apply the sticky side to the glass and the cut-out bits will be see-through.

absolutely fabulous THE NEW ABSOLUTE GALLERY 10000000 www.heylittlecupcake.co.u III MARKA ALL 1-122 **PERSONAL** 1022101

IGWGFS





#### LIGHT? WHO NEEDS LIGHT? BLOCK IT OUT!

Or you can completely cover some or all of your windows with self-adhesive window panels. Maybe you want to stop folk watching your refit. Or if you've got full-length windows, you could block out the bottom half to provide a little modesty.

We use clear vinyl, print on the back and then overprint white ink on top. So that means the sticky side can be applied to the inside of windows.

They'll last for 2-4 years outside. Available in standard sizes or by the square metre. IGWGF

# WHO will you be MEETING IN our SPECIAL PLACE THIS DAY

#### ETCH ME, FROST ME, ANY WAY YOU WANT ME

Frosted or etched windows are delightfully elegant. They look like your windows have been sandblasted. Particularly pleasant and understated for period properties.

Like decals, choose the areas you want to be cut-out. Either create a solid block, with cut-out words and logos. Or just design individual words and letters which will look like they've been etched into the glass.

Supplied pre-cut on backing paper which fixes to the inside of the glass.

IGWGE





#### TABLES TO COMPLETE THE LOOK











**MOJITO** Pop up cocktail table FDSRIOFC

- **BELLINI** Flip cocktail table FDSVENFC
- C MARGARITA Fabric table FDSMEXFC
- **D** ARTHUR 5 5 foot fitted tablecloth FDTCAR5
- **GUINEVERE** Loose tablecloth for 6 foot table FDTCGU6
- **F ARTHUR 6** 6 foot fitted tablecloth FDTCAR6
- G ARTHUR JUNIOR Table runner FDTRARJ



6 FOOT

TABLECLOTH

47

F




### SIT DOWN, OH SIT DOWN

Who knew there were so many ways to brand your bum? Informal beanbags and cubes, to director's chairs. Or for lazy summer days and to create that feeling indoors, beautiful deckchairs.



- KOLA MAX A comfortable high density foam cube for informal meetings FDSB0SFC
- B KOLA LITE Low cost, personalised stools are great for creating an audience area at your event FDSDUIFC
- **C** THE ISLAND Create comfy seating chill-out areas with these massive beanbags FDSBALFC
- D BONDI Branded deckchairs are ace for indoor and outdoor use. Use to create relaxing chill-out areas FDSWAIFC
- E KUBRICK Director's chair folds neatly for easy transportation customise back and seat FDSH0LFC





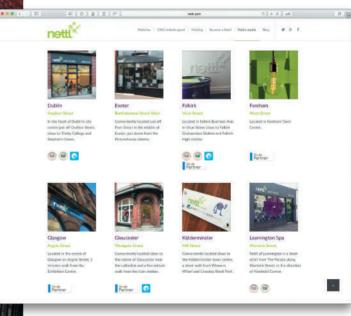
Sometimes it's tricky to imagine just how your artwork will look on a fabric display.

We've developed a cool tool to help. See your artwork as a 3D model. Spin it round, zoom in, flip it and get a better idea of how it will look.



#### FIND YOUR NEAREST STUDIO





Find your nearest Nettl studio at www.nettl.com



## 

get prices, book a call or order at www.nettl.com

#### 🖶 DELIVERY INCLUDED\*

The small print: Use the codes in this booklet (eg. IGWVI) to search for prices online. Prices shown online include delivery to one UK mainland, Northern Ireland or Republic of Ireland address, depending on order location. See full range and product specifications online. R1.3

